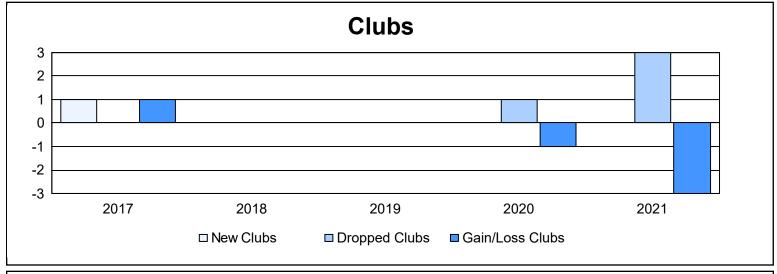
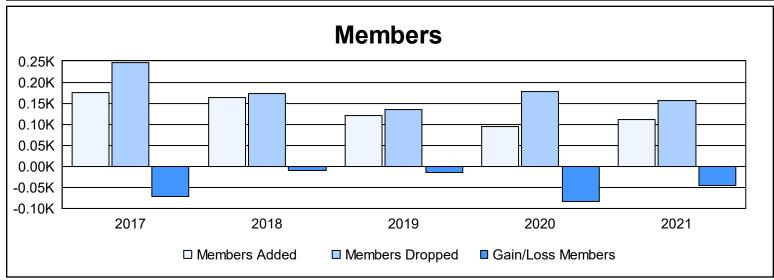
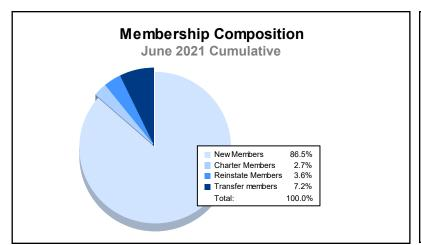
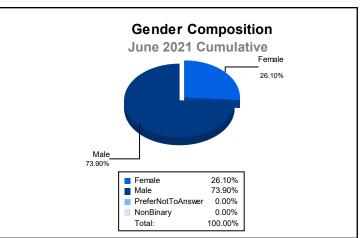
District A 15 As of June 2021 Cumulative

Year	New Clubs	Dropped Clubs	Gain/ Loss Clubs	New Members	Charter Members	Reinstate Members	Transfer Members	Total Member Added	Total Members Dropped	Gain/ Loss Members
2016-2017	1	0	1	126	29	8	11	174	247	-73
2017-2018	0	0	0	145	3	9	6	163	173	-10
2018-2019	0	0	0	99	2	10	9	120	135	-15
2019-2020	0	1	-1	69	5	7	13	94	178	-84
2020-2021	0	3	-3	96	3	4	8	111	157	-46
Average	0	1	-1	107	8	8	9	132	178	-46









MBR0065 Page 2 of 2 12/6/2021 2:40:43AM